

THE E.W. SCRIPPS COMPANY INVESTMENT HIGHLIGHTS

NOVEMBER 2024

RECENT FINANCIAL HIGHLIGHTS

Political: Scripps brought in more than \$340 million of political advertising revenue for the 2024 presidential election year, far surpassing our last record, \$265 million, in 2020.

Debt reduction: The company will pay down at least \$300 million of debt this year and achieve leverage reduction into the high 4x by year end due to robust political advertising revenue, prudent expense management and asset sales.

Our paydown and leverage-reduction path includes political ad revenue; portfolio optimization and asset sales; connected TV revenue; sports partnerships; and expense management.

Scripps Sports: Viewership of the WNBA has skyrocketed on ION, which is garnering more than 1 million viewers and more than doubled its revenue from the 2023 season. On the local front, Scripps Sports recently signed the newest Stanley Cup champions, the Florida Panthers, to a rights agreement.

The Advertising upfront: Our 2024 upfront results surpassed both last year's performance and that of our peers. Our live sports programming was the big driver, supported by the popularity of ION's other programming and demand for our connected TV inventory. Scripps sold over 75 percent of our sports inventory in the upfront and are now strategically positioned to drive scatter premiums heading into 2025.













SCRIPPS SPORTS IS GROWING REVENUE, VIEWERSHIP AND BRAND AWARENESS

Sports rights offer several opportunities for us:

- Grow company profitability through sports advertising revenue and increased retransmission rates consistent with live sports value
- Improve network/station ratings with heightened interest in live sports programming
- Create long-term value through the development of direct-to-consumer products
- Attract new and diverse advertisers to the Scripps portfolio
- Increase brand awareness of ION and local stations
- Appeal to new and younger viewers
- Catalyze growth in OTA and for TabloTV

SCRIPPS NETWORKS STREAMING SERVICE DISTRIBUTION								
	SCRIPPS NEWS	court	FACO ion	BOUNCE	ion	MYSTERY	GRIT	
YouTubeTV	~	~		~				
Samsung TV Plus	~	~	V	~	~	V	~	
Vizio WatchFree+	~	~	V	V	✓	~	✓	
Roku Channel	~	~	V	~	~	~	~	
Xumo	~	~	V	V	✓	~	✓	
Tubi	V	~	~	V	✓	~	✓	
FuboTV	V	~	~	V	✓	~	✓	
TCL	V	~	~	~	✓	~	✓	
FreeVee	V	V	V	V	~	V	✓	
Pluto	V	V	V	V				

A PERIOD OF SIGNIFICANT DELEVERAGING

With so much highly profitable political advertising revenue, we will put a total of about \$300 million toward our debt this year and expect to continue to deleverage to the high 4 times range by the end of the year. That's a remarkable move from 6 times in just two quarters."

- Scripps President and CEO Adam Symson





The E.W. Scripps Company (NASDAQ: SSP) is a diversified media company focused on creating a better-informed world. As one of the nation's largest local TV broadcasters, Scripps serves communities with quality, objective local journalism and operates a portfolio of more than 60 stations in 40+ markets. Scripps reaches households across the U.S. with national news outlets Scripps News and Court TV and popular entertainment brands ION, Bounce, Grit, ION Mystery, ION Plus and Laff. Scripps is the nation's largest holder of broadcast spectrum. Scripps is the longtime steward of the Scripps National Spelling Bee. Founded in 1878, Scripps' long-time motto is: "Give light and the people will find their own way."

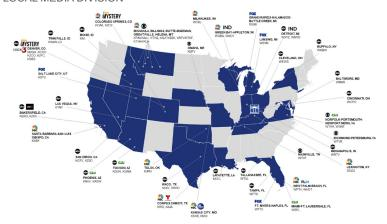


THE E.W. SCRIPPS COMPANY INVESTMENT HIGHLIGHTS

NOVEMBER 2024

SCRIPPS IS NOW ONE OF THE NATION'S LARGEST LOCAL AND NATIONAL TV NEWS AND ENTERTAINMENT COMPANIES

LOCAL MEDIA DIVISION



Scripps' Local Broadcast Group is comprised of more than 60 stations from coast to coast, including 42 Big Four network affiliates. Revenue in 2023 was \$1.4 billion.

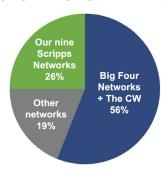
SCRIPPS NETWORKS DIVISION

The Scripps
Networks
segment is
comprised of a
powerful portfolio
of news and
entertainment
networks that
reach every U.S.
TV household
through over-theair broadcast,
cable and satellite
and all the major



connected TV platforms. Revenue in 2023 was \$893 million.

BECAUSE WE ARE LEADERS IN OVER-THE-AIR NETWORKS, SCRIPPS ALSO PLANS TO ACCELERATE GROWTH OF OTA VIEWING



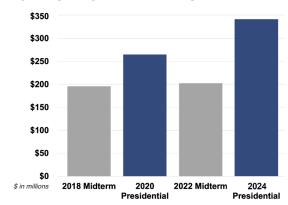
Share of national network viewing within the OTA universe: Primetime, total viewers 2023

Source: Nielsen

FINANCIAL RESULTS BY DIVISION

Local Media	2024			2023				
(in millions)	Q1	Q2	Q3	Q1	Q2	Q3	Q4	
Core	\$136.4	\$139.1	\$129.3	\$141.3	\$149.4	\$142.3	\$165.8	
Political	15.2	28.2	125.2	3.5	3.8	9.1	16.4	
Distribution	197.5	194.2	186.5	163.4	195.3	197.8	195.8	
Other	3.7	3.5	4.6	3.6	3.7	3.8	3.1	
Segment operating revenue	352.8	364.9	445.6	311.9	352.2	353.1	381.0	
Segment costs & expenses	287.3	276.8	284.9	266.1	271.2	278.2	295.3	
Segment profit	65.6	88.1	160.7	45.8	81.0	74.9	85.7	

SCRIPPS EARNED \$340 MILLION IN 2024 POLITICAL AD REVENUE



Scripps Networks	2024			2023				
(in millions)	Q1	Q2	Q3	Q1	Q2	Q3	Q4	
Segment operating revenues	\$209.3	\$208.7	\$201.7	\$216.5	\$231.2	\$215.4	\$230.1	
Segment costs & expenses	159.6	171.0	159.6	164.9	170.9	165.7	165.9	
Segment profit	49.7	37.7	42.1	51.5	60.3	49.7	64.3	